

Merchant toolkit

Affirm Brand Marketing

How to use this toolkit

Affirm is now available on Apple Pay right at checkout, online and in apps on iPhone and iPad (in the US only). This partnership brings together the flexibility of pay over time and the convenience of Apple Pay.

This toolkit includes everything your team needs to know to introduce your customers to this partnership and drive adoption at checkout.

It's important to follow these guidelines closely to ensure compliance with state and federal regulations.

Only use the approved messaging and brand assets provided within the toolkit.

Note: You must have accepted Affirm's <u>terms & conditions</u> in order to use the assets contained here.





Table of contents

01 Benefits of Affirm on Apple Pay

02 Best practices & templates

Upper funnel & homepage Email Social media Web banners Merchant widget Landing page

03 Legal disclosures Landing page Email

04 Resources



Benefits of Affirm on Apple Pay



AFFIRM | 2024

Benefits of Affirm on Apple Pay

The Affirm and Apple Pay partnership brings together the flexibility and control of paying over time with Affirm with the convenience, ease, and security of paying with your Apple device.

Key benefits include:



More places

Apple Pay is accepted across a wide variety of websites and apps, so you can pay over time with Affirm at more places.



More flexibility

Choose a payment plan that fits your budget, with predictable payments and no surprises.



More transparency

No late fees. No hidden fees. No compound interest. You'll never pay more than you agree to up front.



More confidence

Apple Pay uses the built-in security features of iPhone and iPad so only you can authorize payments.

affirm



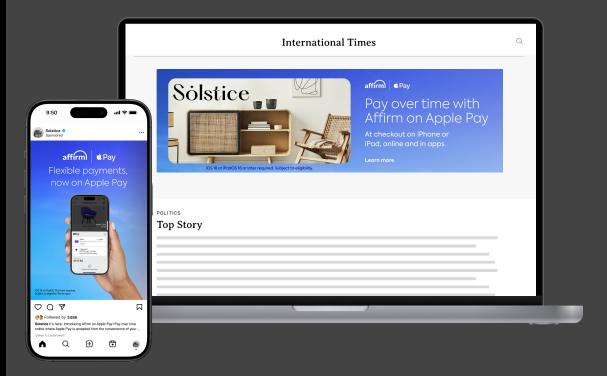
Best practices & templates



Upfunnel placement

Provide your customer with visibility of Affirm on Apple Pay before they get to checkout. To do this you can use social media, digital display banners, etc across your upfunnel marketing.

We've provided downloadable assets for your use. **Assets must be used as-is. Copy cannot be changed.**

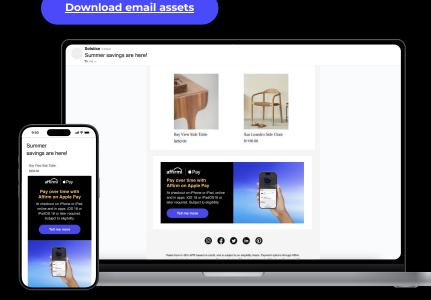




Merchant toolkit | 02. Best practices and templates

Email module

Email is a strong channel to talk directly to your customers. Remind them they have flexible payment options and show them how to use Affirm on Apple Pay. CTAs must drive to affirm.com/wallet/applepay or your dedicated Affirm on Apple Pay landing page. Always include the correct email disclosures.





Comfy living, modern design

















































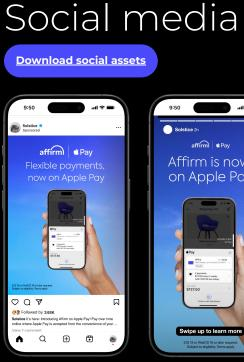












It's here: Introducing Affirm on Apple Pay! Pay over time online where Apple Pay is accepted from the convenience of your iPhone or iPad. See terms at affirm.com/wallet/applepay.

950 Solstice 27 affirm is now on Apple Pay

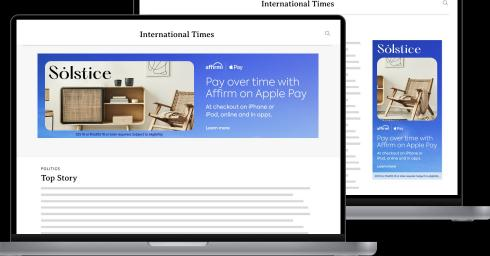
Swipe up to learn more:

Leads to your custom Affirm on

Apple Pay landing page or to <u>Affirm's</u> landing page:

affirm.com/wallet/applepay

Digital banners Download digital banners International Times



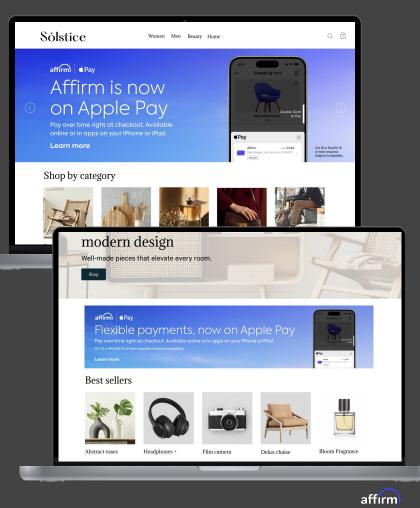
CTA: Leads to your custom Affirm on Apple Pay landing page or to Affirm's landing page: affirm.com/wallet/applepay



Homepage banner

Create awareness through a homepage banner or carousel. This allows your customer to shop your site already knowing flexible payment options are available. CTAs should drive to **affirm.com/wallet/applepay** or your dedicated Affirm on Apple Pay landing page.

Download homepage banners

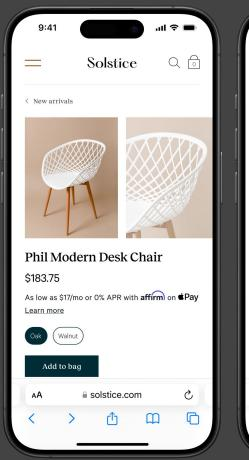


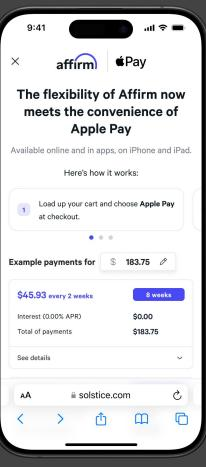
Merchant widget

Give your shoppers more payment flexibility by adding an Affirm widget right at PDP, cart, and checkout.

For non-integrated merchants only.







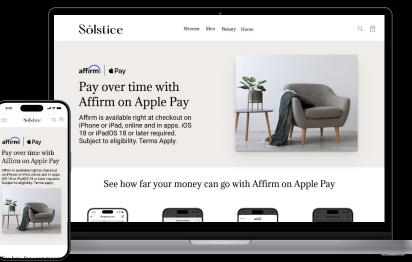
affirm

Merchant toolkit | 02. Best practices and templates

Landing page

A landing page can provide your customer with everything they need to know in one place. We recommend including how to use Affirm on Apple Pay steps. Always use the **appropriate disclosure**.

Download landing page assets



Subject to eligibility. Terms Apply. See how far your money can go with Affirm on Apple Pay -ER *- finance
 Fillence
 Fillence
 Fillence
 Fillence
 Fillence 424 1. Choose Apple Pay 2. Pay over time 3. Pick the best 4. Double click to at checkout with Affirm plan for you confirm purchase Choose from flexible payment options like lower APR, or longe terms with smaller monthly payments. You'll find it across a wide variety of Tan "Other Cards & Pay Later Options" Then authenticate with Face ID. nobile sites and apps. Make sure you're shopping on an iPhone or iPad time. Eligibility applies Your payments have never had more flex Pick a plan that works for your budget and your lifestyle. Available right at checkout with Affirm on Apple Pay. Why you'll love using Affirm on Apple Pay E More flexibility Choose a payment plan that fits your budget, with predictable payments and no surprises. Q More transparency No late fees. No hidden fees. No compound interest. You'll never pay more than you agree to up front. A More confidence Apple Pay uses the built in security features of iPhone and Pad so only you can authorize payments Disclosures

Sólstice

affirm ¢Pav

Pay over time with

Affirm on Apple Pay

Affirm is available right at checkout on iPhone or iPad, online and in apps. iOS 18 or iPadOS 18 or later required.

Phymere lastices through Affree see provided by these landing performs offer usawy. Naview, Na

Women Men Beauty Home

Aftern on Apple Poy is only available online and in-app, on an iPhone or iPost. Software requirements apply. Hoy not be available for all types of purchases, such as suboriptions and recurring transactions. To ensure you have all features of this product, apdate your device to the latest software version.

If you can an Affirm Card[®] holder, when you checkout using Affirm though Agrie Poy, your Affirm Card vill be used for your purchase and debied for the purchase amount. The Affirm Card[®] is a Wart test card susceed by Kove Briss & Tutz, twentue PGI, guarantee to a losses than You SLA, has if you care not an Affirm Card vill be used for your purchase and adulted for the purchase amount. The Affirm Card[®] is a Affirm on Agrie Tutz, you and the subcard and one Then use Affirm Value and You for the Minter Amount PCIR Dynamic Johns are not a quarantia.



0. 创





Legal disclosures

Always use the appropriate legal disclosures, as outlined on the slides that follow. Ensure you review with your respective legal teams.



DISCLOSURES

Landing Page

Payment options through Affirm are provided by these lending partners: affirm.com/lenders. Your rate will be 0–36% APR based on credit, and is subject to an eligibility check. Affirm Pay in 4 payment option is 0% APR. Options depend on your purchase amount and may not be available in all markets. A down payment may be required. For example, a \$300 purchase might cost \$27.08/mo over 12 months at 15% APR., or 4 interest-free payments of \$75 every 2 weeks. NMLS ID 1883087. Affirm Loan Services, LLC, NMLS ID 1479506. For licenses and disclosures, see affirm.com/licenses.

Affirm on Apple Pay is only available online and in-app, on an iPhone or iPad. Software requirements apply. May not be available for all types of purchases, such as subscriptions and recurring transactions. To ensure you have all features of this product, update your device to the latest software version.

If you are an Affirm Card[™] holder, when you checkout using Affirm through Apple Pay, your Affirm Card will be used for your purchase and debited for the purchase amount. The Affirm Card[™] is a Visa® debit card issued by Evolve Bank & Trust, Member FDIC, pursuant to a license from Visa U.S.A. Inc. If you are not an Affirm Card holder and you are approved for a loan for your purchase using Affirm on Apple Pay, you will be issued a one-time-use Affirm virtual card for your purchase, which is issued by Cross River Bank, Member FDIC. Payment plans are not a guarantee.

Emails

Rates from 0-36% APR. For example, a \$300 purchase might cost \$27.08/mo over 12 months at 15% APR. Payment options through Affirm are subject to an eligibility check, may not be available in all markets, and are provided by these lending partners; affirm.com/lenders. Options depend on your purchase amount, and a down payment may be required. Estimated payment amount may exclude taxes and shipping. For licenses and disclosures, including information for New Mexico residents, see affirm.com/licenses. CA residents: Loans by Affirm Loan Services, LLC are made or arranged pursuant to a California Financing Law license.

Affirm on Apple Pay is only available online and in-app, on an iPhone or iPad. Software requirements apply. May not be available for all types of purchases, such as subscriptions and recurring transactions. To ensure you have all features of this product, update your device to the latest software version.

If you are an Affirm Card[™] holder, when you checkout using Affirm through Apple Pay, your Affirm Card will be used for your purchase and debited for the purchase amount. The Affirm Card[™] is a Visa® debit card issued by Evolve Bank & Trust, Member FDIC, pursuant to a license from Visa U.S.A. Inc. If you are not an Affirm Card holder and you are approved for a loan for your purchase using Affirm on Apple Pay, you will be issued a one-time-use Affirm virtual card for your purchase, which is issued by Cross River Bank, Member FDIC. Payment plans are not a guarantee.

Abandon Cart Email will require an additional disclosure:

This amount is an estimate and is only available for the merchant indicated above; it may include a down payment at checkout. Approval and terms are not guaranteed.



Resources

Best practices guide

Affirm marketing toolkit

